# Tikrit University

College of Nursing

Clinical Nursing Sciences



Third Year - 2023-2024

**Child Health Nursing** 

**Diabetes Mellitus Part 1** 

by:

**Professor of Pediatrics Ashoor R Sarhat** 

#### **Diabetes Mellitus**

#### **Etiology**

- 1. Genetic predisposition
- 2. Autoimmune Islet cell Antibodies
- 3. Environmental viral infection (Mumps, Measles, Rubella, EBV)

#### $\mathbf{DM}$

- 1. DM is a chronic disorder of metabolism (Hyperglycemia and insulin resistance)
- 2. Occur at any age, but 40% of them (10-14 years old) and (60% are 15-19 years old.
- 3. Girls are more likely to develop type 2 diabetes than boys
- 4. DM classified according to the type of treatment needed.
- 5. Insulin-dependent diabetes mellitus (IDDM), or type I,
- 6. Non-insulin-dependent diabetes mellitus (NIDDM), or type II.

### **Type 1 Diabetes Mellitus Defining Characteristics**

- •Polyphagia
- •Polyuria
- Polydipsia
- •Weight loss
- •Enuresis or nocturia
- •Irritability; "not himself" or "not herself"
- •Shortened attention span
- •Lowered frustration tolerance
- •Fatigue
- •Dry skin
- •Blurred vision
- Poor wound healing
- •Flushed skin
- •Headache
- •Frequent infections

#### **Insulin Types**

4 types of insulin, based on following criteria: **onset**, **peak time**, **duration**, person **responds to insulin** 

#### Rapid-acting insulin (e.g., NovoLog)

- 1. reaches the blood within 15 minutes after injection.
- 2. peaks 30 to 90 minutes later
- 3. Last as long as 5 hours.

#### Short-acting (regular) insulin (e.g., NovolinR)

- 1. reaches blood within 30 minutes after injection.
- 2. Peaks 2 to 4 hours later
- 3. stays in the blood for about 4 to 8 hours.

#### **Intermediate-acting insulin(e.g., NovolinN)**

- 1. reach the blood 2 to 6 hours after injection.
- 2. peak 4 to 14 hours later and
- 3. stay in the blood for about 14 to 20 hours.

#### **Long-acting insulin (e.g., Lantus)**

- 1. Works after 6-14 hours
- 2. Has no peak or a very small peak 10 to 16 hours after injection.
- 3. Last 20-24 hours.

#### Some insulins come mixed together (e.g., Novolin70/30). mixed in one bottle

### **Nursing management**

- 1. Nutritional modification
- 2. Regular exercise
- 3. Regular glucose monitoring
- 4. Drug therapy
- 5. Client education

# Management of the child with type 1 DM consists of a multidisciplinary approach

#### **Insulin** (cornerstone)

#### Daily insulin is administered subcutaneously by

- 1. Twice-daily injections,
- 2. Multiple-dose injections,
- 3. Insulin infusion pump (electromechanical device designed to deliver fixed amounts of regular insulin continuously)

# Daily monitoring of Plasma blood glucose, hemoglobin A1C, Urine testing for glucose

#### **Nutrition**

- 1. Children with diabetes need no special foods or supplements.
- 2. Sufficient calories to balance daily expenditure for energy
- 3. Satisfy the requirement for growth and development.
- 4. Timing of food must be regulated to correspond to timing and action of insulin prescribed

**Exercise is encouraged** and never restricted unless indicated by other health conditions.

Episodes of **hypoglycemia are occur**.. If signs are recognized earlier managed by appropriate therapy.

**Nursing Care Management** 

# **Keep DM controlled**

- 1. Periodic assessment & adjustment of
- 2. Insulin,
- 3. Diet,
- 4. Activity as needed under the supervision of a practitioner.

# **Symptoms of Diabetes**



Increased thirst.



Slow-healing cuts and sores.



Fatigue.



Blurred vision.




Frequent urination.



Unexplained weight loss.

## Cleveland Clinic





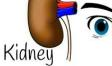
Increased Urination Polyuria





Increased
Increased
Increased
Increased
Increased
Increased
Increased

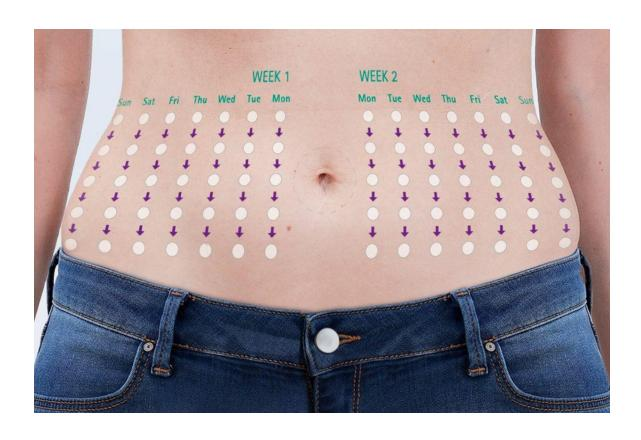


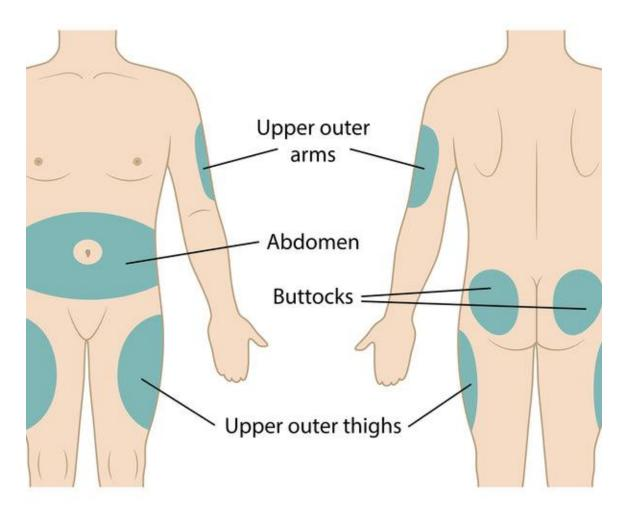












Front Back

